



NX LIGHTING CONTROL PANEL RELAY CHANNEL BARRIER

FEATURES

- · Field installed
- · Code gauge steel construction
- · Installs between any two relays
- · Complies with emergency circuit requirements
- · Universal fit left or right side of panel
- 5 year limited warranty

LOCATION: DATE: TYPE: PROJECT: CATALOG

8 BROCHURE

RELATED PRODUCTS

NX Lighting Control Panel -NXP2 Series 8

8 NX Panel Relays

SPECIFICATIONS

CONSTRUCTION

- Code gauge steel
- Dimensions: 3.41 (86.61mm)"H x 4.23 (107.44mm)"L

OPERATION

- For use with NX Lighting Control Panels V2
- · Provides a code gauge steel separation between panel relays

OPERATING ENVIRONMENT

- · Indoor use only
- 32° to 112°F (0° to 50°C)
- Relative humidity (non-condensing): 10% to 90%

WARRANTY

- 5 year limited
- See <u>Hubbell Control Solutions Standard</u> Warranty for additional information

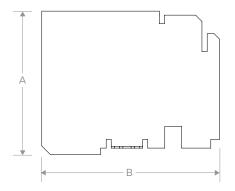
1.49"


ORDERING GUIDE

Example: NXP2-PBAR CATALOG # NXP2-PBAR Model

NXP2-PBAR NX Lighting Control Panel V2 Relay Channel Barriers – Set of two

DIMENSIONS





© 2021 Hubbell Control Solutions, a division of Hubbell Lighting, Inc. Specifications subject to change without notice. 701 Millennium Blvd • Greenville, SC 29607 / Tel 864.678.1000 / hubbellcontrolsolutions.com



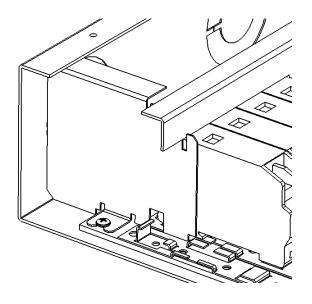


DATE:	LOCATION:
TYPE:	PROJECT:
CATALOG #:	

NXP2 SERIES

NX LIGHTING CONTROL PANEL RELAY CHANNEL BARRIER

ADDITIONAL INFORMATION



CORRECT ORIENTATION OF RELAY CHANNEL BARRIER

